## **MARKET WRAP**

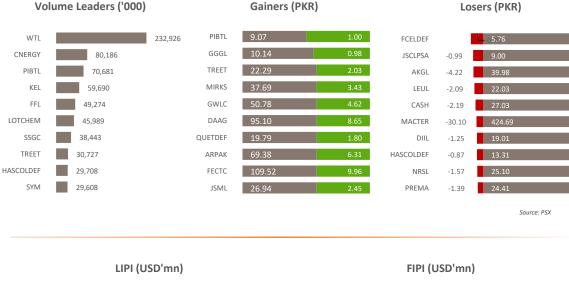
KSE-100 Index		KSE-All Index		KSE-30 Index		KMI-30 Index		KMI-All Index	
636 mn 114,180.5	▲ 3.04% 3,370.29	1,464 mn 72,012.37	▲ 2.59% 1,816.33	233 mn <b>35,701.34</b>	<ul><li>▲ 3.69%</li><li>1,272.10</li></ul>	217 mn 178,069.8	▲ 3.30% 5,690.17	905 mn <b>50,924.63</b>	<ul><li>2.75%</li><li>1,365.30</li></ul>

### **Market Summary**

The stock market on Thursday remained extremely bullish throughout the day and concluded the session above the 114,000 level, marking a new all-time high amid robust economic indicators and expectations for a significant interest rate cut in the MPC meeting coupled with recovery in global equities. The Benchmark KSE-100 index made an intra-day high and low at 114,408.62 (3,598.41 points) and 111,308.65 (498.44 points) respectively while closed at 114,180.50 by gaining 3,370.29 points. PKR in today's interbank depreciated by Rs 0.0623 against USD and closed at Rs278.2305. The value of shares traded during the day was Rs67.198 billion. Market capitalization stood at around Rs14.515 trillion. Overall, trading volumes for the day increased to 1.464 million shares compared with Wednesday's tally of 1.079 million. WTL was the volume leader with 232.9 million shares, gaining Rs0.14 to close at Rs1.79. It was followed by CNERGY with 80.2 million shares, gaining Rs0.1 to close at Rs7.21 and PIBTL with 70.7 million shares, gaining Rs1 to close at Rs9.

**Overall Sector Turnover (%)** Technology & Communication 6% Food & Personal Care Products 7% Cement Commercial Banks Chemical Others

Source: PSX



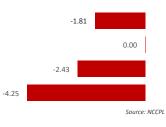
Foreign Corporates

Foreign Individual

Overseas Pakistani

Gross







Thursday, December 12, 2024

PORTFOLIO INVESTMENTS (SECTOR WISE)

-0.07

0.08

-1.54

(USD' mn)

												(000 1111)
		Cement	Banks	Fertilizer	Food	E&P	ОМС	Power	Tech	Textile	Others	Gross
	Banks / DFI	0.87	0.28	0.86	0.14	0.25	0.55	0.09	-0.03	-0.05	-0.64	2.31
	Broker Proprietary Trading	-0.15	-0.30	1.69	0.25	-1.89	-0.60	0.13	0.45	0.10	0.23	-0.09
	Companies	-5.57	-0.22	-0.11	-0.50	0.34	1.79	0.23	-0.24	0.11	0.43	-3.73
LIPI	Individuals	1.71	0.18	-3.16	-0.10	-1.30	-1.93	-1.46	-0.52	-0.19	1.16	-5.61
Portfolio	Insurance Companies	0.59	0.45	0.19	-0.01	-0.32	-0.20	-0.00	-0.05	-0.24	0.02	0.45
	Mutual Funds	2.59	-0.48	2.05	0.13	3.08	0.95	1.23	0.43	0.36	1.45	11.79
	NBFC	0.01	0.01	-0.01	-0.00	-0.03	-0.01	0.01	0.01	-	-0.12	-0.13
	Other Organization	0.02	-0.01	0.01	-0.08	0.14	-0.50	0.01	-0.07	-0.21	-0.05	-0.74
	LIPI Total	0.07	-0.08	1.54	-0.17	0.27	0.06	0.24	-0.03	-0.12	2.47	4.25
												(USD' mn)
		Cement	Banks	Fertilizer	Food	E&P	ОМС	Power	Tech	Textile	Others	Gross
<b>FIPI</b> Portfolio	Foreign Corporates	0.01	0.19	-0.46	-0.03	-0.20	0.14	0.02	0.06	0.30	-1.86	-1.81
	Foreign Individual	-	-	-0.00	-	-	-0.00	-	-	-	-	-0.00
	Overseas Pakistani	-0.08	-0.11	-1.08	0.20	-0.07	-0.20	-0.26	-0.03	-0.18	-0.61	-2.43

0.17

-0.27

-0.06

-0.24

0.03

0.12

Source: NCCPL

-4.25

-2.47

Total

\_

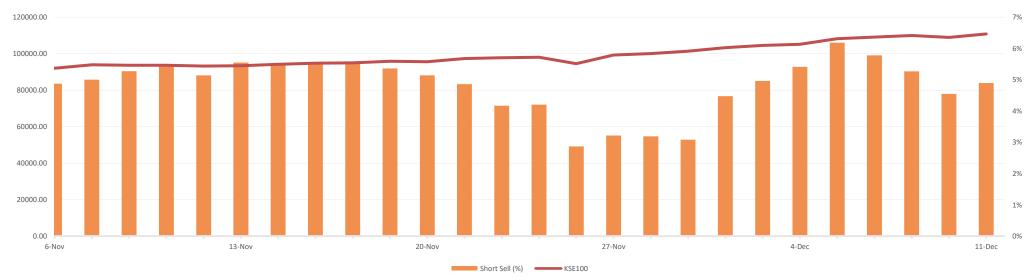
# **INSIDER TRANSACTIONS**



Sr. No.	Transaction Date	Symbol	Insider Name	Designation	Buy	Sell	Avg. Rate	Net Shares	Net Value
1	11/Dec/24	PNSC	Ahsan Ali Malik	Non-Executive Director	10,000	-	455.79	10,000	4,557,900
2	11/Dec/24	UBL	Nadia Tabassum	Senior Management	100,000	-	364.06	100,000	36,409,700
3	10/Dec/24	SEARL	ZUBAIR RAZZAK PALWALA	Executive Director	-	937	124.50	-937	-116,657

# **FUTURES OPEN INTEREST**





KSE-100 VS % Short Sell Of Total Open Interest

### Wednesday, December 11, 2024

Top 10 Short Sold Scrips	Short Sell Volume ('000)	% Of Open Interest	% Of Free Float	Last Day Short Sell Vol. ('000)	Change (%)
NCPL-DECB	597	84.50%	0.30%	596	0.1% 🔺
ATRL-DEC	685	63.02%	1.61%	576	18.9% 🔺
HUMNL-DEC	1,597	42.82%	0.28%	1,604	-
SEARL-DEC	1,473	35.35%	0.58%	1,361	8.2% 🔺
AIRLINK-DEC	1,671	32.99%	1.69%	1,941	13.9% 🔻
FFBL-DEC	214	27.40%	0.05%	295	27.3% 🔻
PTC-DEC	2,877	26.61%	0.49%	1,556	84.8% 🔺
SYM-DEC	1,849	24.21%	1.62%	1,454	_
EPCL-DEC	201	19.97%	0.09%	186	8.1% 🔺
FCCL-DEC	992	19.00%	0.12%	1,421	30.2% 🔻

# DISCLAIMER

This report has been prepared by Abbasi & Company (Private) Limited and is provided for information purposes only. Under no circumstances, this is to be used or considered as an offer to sell or solicitation of any offer to buy. While reasonable care has been taken to ensure that the information contained therein is not untrue or misleading at the time of publication, we make no representation as to its accuracy or completeness and it should not be relied upon as such. From time to time, Abbasi & Company (Private) Limited and or any of its officers or directors may, as permitted by applicable laws, have a position, or otherwise be interested in any transaction, in any securities directly or indirectly subject of this report. This report is provided only for the information of professional advisers who are expected to make their own investment decisions without undue reliance on this report. Investments in capital markets are subject to market risk and Abbasi & Company (Private) Limited are or majugent and so a non provide of the investment objectives, financial situation, and needs of investors, who should seek further professional advice or rely upon their own judgment and accume ne before making any investment. The views expressed in this report are those of Abbasi & Company (Private) Limited areas a market maker in the securities of the company or its directors. Abbasi & Company (Private) Limited or any officers, directors, associates or close relatives do not have a financial interest in the securities of the subject company to an amount exceeding 1% of the value of the subject company at the time of susance of this report. Abbasi & Company (Private) Limited or any officers, directors, associates or close relatives are not currently serving or have served in the past three years as a director or officer of the subject company. Abbasi & Company (Private) Limited or any officers, directors, associates or close relatives are not currently serving or have served in the past three years as a director or officer

#### VALIDITY OF THE PUBLICATION OR REPORT

The information may be subject to change without notice, its accuracy is not guaranteed, it may be incomplete or condensed and it may not contain all material information concerning the company, jurisdiction or financial instruments referred to in this report. The valuations, opinions, estimates, forecasts, ratings or risk assessments herein constitutes a judgment as of the date of this report and were based upon several estimates and assumptions and are inherently subject to significant uncertainties and contingencies. It can be expected that one or more of the estimates on which the valuations, opinions, estimates, forecasts, ratings or risk assessments were based will not materialize or will vary significantly from actual results. Therefore, the inclusion of the valuations, opinions, estimates, forecasts, ratings or risk assessments described herein is not to be relied upon as a representation and/or warranty by Abbasi & Company (Private) Limited and/or its other associated and affiliated companies, that:

- I. Such valuations, opinions, estimates, forecasts, ratings or risk assessments or their underlying assumptions will be achieved, and
- II. There is any assurance that future results or events will be consistent with any such valuations, opinions, estimates, forecasts, ratings or risk assessments stated therein

#### **DEFINITION OF TERMS**

TP	Target Price	DDM	Dividend Discount Model	FCF	Free Cash Flows
FCFE	Free Cash Flows to Equity	FCFF	Free Cash Flows to Firm	DCF	Discounted Cash Flows
PE	Price to Earnings Ratio	РВ	Price to Book Ratio	BVPS	Book Value Per Share
EPS	Earnings Per Share	DPS	Dividend Per Share	ROE	Return of Equity
ROA	Return on Assets	SOTP	Sum of the Parts	JPB	Justified Price to Book

Ratings are updated to account for any development impacting the economy/sector/company, changes in analysts' assumptions or a combination of these factors.

#### VALUATION METHODOLOGY

To arrive at our Target Price, Abbasi & Company (Private) Limited uses different valuation methods which include:

- I. Discounted Cash Flow Model
- II. Dividend Discount Model
- III. Relative Valuation Model
- IV. Sum of Parts Valuation

### PREPARED BY

Muhammad Umair Javed Phone: (+92) 42 38302028 Ext: 118 Email: umairjaved@abbasiandcompany.com

### RESEARCH DEPARTMENT

6 - Shadman, Lahore Phone: (+92) 42 38302028; Ext: 116, 117 Email: research@abbasiandcompany.com web: www.abbasiandcompany.com

#### HEAD OFFICE

6 - Shadman, Lahore Phone: (+92) 42 38302028 Email: support@abbasiandcompany.com web: www.abbasiandcompany.com